Sprechen Sie MLA?

An Introduction to MLA-8



- it will probably sound like I'm speaking a FOREIGN LANGUAGE
 - o using words & phrases that sound so ALIEN to you
- o it's a PROCESS
 - o no one "gets it" on his/her 1st pass
 - o no one starts speaking "fluent MLA" on the 1st day
 - *it takes time, patience, & practice
- PRACTICE makes perfect (at least, familiar)
 - o the more you use it, the more familiar it becomes
 - o it starts to make sense



OUSE IT or lose it

- o practice, practice, practice
- this is why we will do several exercises, abstracts, & essays
- otherwise, like a foreign language, you will start to lose what you've gained

there is a "GRAMMAR" to MLA


- o a set of rules that govern when to do what
- they are precise -- this is exactly where the period goes, e.g.
- once you get "the hang of" these rules, everything starts making sense



Other Analogies—

- Learning to Drive
- New vehicle
- Software updates

MLA-8



MLA-8

- Modern Language Association
 - o "modern" as opposed to Classical (Greek, Latin)
- O MLA:
 - others = APA (social sciences), Chicago (history),
 APSA (political science), CSE (natural science),
 IEEE (engineering & computer sci.)
- **6** 8th edition
 - o "simplify"
 - ø digital sources

TODAY

- We will focus on 2 main parts of MLA-8:
 - 1. the Works Cited page
 - 2. Parenthetical (in-text) Citations

MLA 8

Works Cited Page



- Creating bibliographic citations
 - o 1 citation
 - 3 main parts
 - 9 core elements



o 9 core elements:

- 1. Author.
- 2. Title of Source.
- 3. Title of Container,
- 4. Other contributors,
- 5. Version,
- 6. Number,
- 7. Publisher,
- 8. Publication date,
- 9. Location.



- o (1) Author.
 - O author = leave blank & move on to next section
 - 1 author = Last, First.
 - 2 authors = Last, First, and First Last.

 - NO: professional degrees or titles
 - IF your focus is on a role other than author, add that after the name:
 - Last, First, editor.
 - ø + period



- (2) Title of Source.
 - O "QUOTATION MARKS"
 - part of a whole ("short")
 - articles, chapters, blogs, songs, episodes, short stories, essays, photographs, 1-act plays, short poems
 - **O ITALICS**
 - the whole; a self-contained work ("long")
 - books, movies, video games, court documents, plays, novels, pamphlets, brochures, sculpture, painting
 - o + period



- **Container:**
- o "contains" a number of works
- "contains" your source
- o journal, magazine, newspaper, site
- *some sources have 2+ containers
 - o databases
 - o e-books
 - o internet streaming services

- Container:
- o this part
 - ø gives info re: where & how to find your source
 - o has 7 parts
 - o each separated by a COMMA
 - *BUT* not all will be relevant to your source
 - o in that case, leave it blank



- (3) Title of Container,
 - your source = part of a whole
 - that whole = the container
 - italicized + comma
 - o journal, magazine, newspaper, site, TV series, CD
 - Shakespeare Quarterly, Newsweek, New York Times,

O + comma



- (4) Other contributors,
 - o roles other than "author"
 - o edited, translated, illustrated, narrated, adapted, introduced
 - not abbreviated
 - + "by" First Last,
 - capitalized after period (1st word only)
 - not capitalized after comma
 - Foucault's Pendulum. Translated by William Weaver,
 - O Umberto Eco Tribute Page, edited by John Schmigliessa,

- (5) Version,
 - o special edition of a work, movie, video game
 - version of software or phone app
 - not abbreviated
 - capitalized after period (1st word only)
 - not capitalized after comma
 - book: The Da Vinci Code. Illustrated edition,
 - o site: Dan Brown Fan Site, version 2.0,

6 + comma



- 6 (6) Number,
 - Scholarly Journals often have volume and issue numbers
 - as do Multi-Volume Works (too long to fit in one)
 - O VOLUME & ISSUE
 - o vol. + comma + no. + comma
 - o vol. 5, no. 22,
 - SEASON & EPISODE of TV shows
 - season 10, episode 3,
- 6 + comma



- (7) Publisher,
 - **O BOOKS, TV SHOWS, MOVIES—**
 - abbreviate "University Press" as UP
 - omit words/abbreviations for Co., Inc., Corp., Ltd.
 - TV shows & movies often have multiple sources
 - choose the primary producer or distributor (listed 1st)

O + comma



- 0 (7) Publisher,
 - O SITES -
 - publisher, school, sponsoring organization
 - look for the Copyright Date © at the bottom of the page
 - omit publisher for journals, magazines, newspapers
 - o omit publisher for personal blogs
 - omit publisher for site with the same name*
 - omit publisher for "warehouses" not responsible for the content or work (*databases, YouTube, WordPress)

- (8) Publication date,
 - O DATE of PUBLICATION = latest date of publication
 - (revised, edited)(most recent edition or version)
 - ø *FORMAT*
 - O Day Month Year
 - o 10 Oct. 2010.
 - - *if your focus = on the historical context of the episode, then full date
 - *DVD sets = year of DVD release + comma + disc #.
 - o 2012, disc 2.

- (9) Location.
 - **PRINT SOURCES:**
 - Page Numbers
 - o "p." for page or "pp." for pages
 - o pp.36-75.
 - **OCONTINUOUS PAGINATION:**
 - use the range of pages-
 - o pp. 44-80, pp. 123-34, pp. 1176-91
 - o limit the 2nd number to 2 digits (132-45)
 - **ONDITION PAGINATION:**
 - use the 1st page number and "+"
 - o pp.65+
- period

- (9) Location.
 - ONLINE SOURCES: (Web sites)
 - o a) DOI (Digital Object Identifier)
 - *preferred
 - o doi + colon + number + period
 - o b) permalink
 - o under the "share" button
 - - o do not use shortened link
 - o do not use "http://" for any URL
 - o do not use <carets> around any URL
 - *break URLs after single slash (/) only

- **(10) OPTIONAL INFORMATION-**
- some additional info might be necessary to help readers find your source – esp. if source is updated
- *Access Date
 - o same format as the Publication Date
 - after the period following the Location.
 - o "Accessed" + date.

MLA-8

TYPES of SOURCES



WEB SITE:

- Last, First. "Article." Site Name, Site Publisher If Needed, Date of Publication (most recent), Location (DOI or permalink or URL).
- © "Chronic Traumatic Encephalopathy." SayOw55, Seau Foundation, 2016, www.sayow55.org/CTE/ causes/24802. Accessed 19 Oct. 2016.

TYPES of SOURCES

O SCHOLARLY JOURNAL:

- PRINT COPY:
 - Last, First. "Article." Journal Name, volume number, issue number, Date of Publication (most recent), page numbers.
- **ONLINE VERSION:**
 - Last, First. "Article." Journal Site, volume, issue number, Date of Publication, page # if there, URL. Access Date.
- Ostephens, Robert. "Bottom's Dream." Shakespeare Online Journal, vol. 8, no.12, 1 Apr. 2009, pp. 43-54, www.ShakespeareOJ.org/April/2009/MSND/Bottom.pdf. Accessed 23 Apr. 2016.



NEWSPAPER, MAGAZINE:

- **O** Last, First. "Article." Newspaper, date, page number/s. ∘for the page number, include the section if it has one
- o add the edition after the date
- o add [city] after the name
- replace p.# with the URL. Access date. if online
- O Paulson, Robert. "Fight Club Suspected in Chicago." *The Chicagoan*, 11 Nov. 1999, morning edition, pp. A6-7.



DATABASE ARTICLES:

- *2 CONTAINERS:
 - 1.the original publishing information
- Last, First. "Article." Journal Name, volume number, issue number, Date of Publication (most recent), page numbers. Database Name, Location (DOI or permalink or URL).

TYPES of SOURCES

GOVERNMENT:

- the government hierarchy is used as the "Corporate Author"
- start with the government & then proceed in hierarchal order – through the agencies, bureaus, departments, divisions – until you get to your source
 - Matryoshka (nesting) dolls: pecking order
 - each item separated by a COMMA
 - ø government = federal (United States) or state (Maryland)
- O United States, Dept. of Health and Human Services, Centers for Disease Control and Prevention, National Center for Emerging and Zoonotic Infectious Diseases, Division of Vector-Borne Diseases. + then the article.....



BOOK:

- Last, First. Book Title. Publisher, date of publication.
- (a period comes after the book title because it is a self-contained whole)
 - *no city of publisher
 - most recent date of publication
- Stephens, Robert. Shakespeare's Maimed Rites. Bottom Books, 2016.

MLA 8

WC Page EXERCISES

EXERCISE

- **O YOUR SOURCE = BOOK**
- Author = Jayne Smith, Joy Jones
- Publisher = Luzerne UP
- Date of Publication = 2016



- O ANSWER =
- Smith, Jayne, and Joy Jones. Guide to MLA 8. Luzerne UP, 2016.

EXERCISE

- **YOUR SOURCE = WEB ARTICLE**
- Author = Robert Stephens
- **⊘** Site Name = MLA-Man
- Publisher = LCCC
- URL = www.mla-man.edu/mla8/ellipses
- Access Date = October 19, 2016

EXERCISE

- O ANSWER =
- O Stephens, Robert. "Ellipses in MLA 8." MLA-Man, LCCC, 1 Apr. 2016, www.mla-man.edu/mla8/ellipses. Accessed 19 Oct. 2016.

MLA 8

Parenthetical Citations



Why We Document:

- o "college" = high standards of writing & research
- "conversation": researchers are part of a conversation with researchers from the past, present, and future
- "credibility": citing our sources shows are respect for ourselves as scholars, for our school & its education reputation, for our subject, and for the source's author






PARENTHETICAL CITATIONS

Why We Document:

- A very practical reason:
 - To play Research Frogger
 - Our citation gets readers to our Works Cited page
 - Our WC page gets them to the source
 - Where they can find our material in its context























9



CORE ELEMENTS

(1) <u>AUTHOR</u>	just the Last Name(when not used in the Lead-In Expression)
(2) <u>PAGE NUMBER</u>	 no "p." or "pp" for page numbers just the numeral found in print versions of books, magazines, journals, newspapers seen onscreen with numbered pages, .pdf files
Example:	(Smith 679).*no punctuation between elementsordinarily

CORE ELEMENTS

- **O AUTHOR:**
- **The 1st item (correctly) on the Works Cited page = The 1st item in the Parenthetical Citation**

WORKS CITED PAGE CITATION:

Smith, Jayne. The Green Scheme. Free Thinking, 2017.

PARENTHETICAL CITATION:

(Smith 89).

CORE ELEMENTS

- o If there's no AUTHOR:
- **The 1st item (correctly) on the Works Cited page = The 1st item in the Parenthetical Citation**

WORKS CITED PAGE CITATION:


"Vote for Smith." Jayne Smith for Congress. Green Tea Party 5 Aug. 2017. www.greentea.org/Election2017/ Jayne Smith.html.

PARENTHETICAL CITATION:


("Vote for Smith" 2).



- PAGE NUMBER:
- Only if they appear in print or on the screen - <u>not</u> the printer's numbers



- O PARENTUETICAL CITATION:
- o (Smith 2).





0 AUTHORS:

- when a source has NO AUTHOR—
- o use the next item in the Bibliographic Citation (the Works Cited page entry)
 - o usually it is the "Article Title" (keep "QM")
 - (but could be the Book Title) (keep <i>)
- the title can be shortened/truncated if it is too long
 - (*as long as it does not create confusion with another title)

EXAMPLE:

- o ("The Causes and Effects of Fibromyalgia" 45).
- o (Neurological Disorders 462).



2 AUTHORS:

- when a source has 2 AUTHORS--
 - O Last Name + and + Last Name
 - o (not an ampersand -- &)
- **EXAMPLE:**
 - o (Lewis and Clark 557).
 - o (Martin and Lewis 2).



3+ AUTHORS:

- when a source has 3 or more AUTHORS--
 - Last Name of the 1st author indicated in the source + et al. ("and others")
 - the "al" needs a period after it because it is an abbreviation

EXAMPLE:

- o (Jeter, et al. 2).
- o (Fouts, et al. 14).

2+ WORKS by the SAME AUTHOR:

- Add the next item on the bib. citation--
 - **⊘** Last Name + comma + Source
- **EXAMPLE:**
 - o (Loman, "Causes of Depression" 213).
 - 6 (Loman, "Overcoming Depression" 89).

2+ WORKS without AUTHORS from SAME SOURCE:

- Add the next part of the bib. citation
 - o "Article Title" + comma, inside the QM + Source
- **EXAMPLE:**
 - o ("Gluttony," 7DeadlySins.org, par.2).
 - 6 ("Avarice," 7DeadlySins.org, par.9).

2+ AUTHORS with the SAME LAST NAME:

- Add the First Initial—
 - 1st initial + period + Last Name
 - (use the full 1st name if the initials are the same)
- **EXAMPLE:**
 - 6 (C. Van Doren 98).
 - **O** (M. Van Doren 114).



- If your source does not have page numbers
- Then use some other fixed numbered locator to help readers locate the context of your sources
 - Numbered paragraphs
 - Numbered chapters, sections, parts, books
- o *add a comma

BONUS INFO: Locators

- **O PARAGRAPH NUMBERS:**
- numbered onscreen
 - Last Name + comma + par.#
- **EXAMPLE:**
 - 6 (Smith and Wesson, par.5).

BONUS INFO: Locators

- O CHAPTER, SECTION, PART, BOOK #s:
- numbered onscreen
 - Last Name + comma + ch.# (or sec.#, pt.#, bk.#)
- **EXAMPLE:**
 - o (Thompson, ch.2).
 - *𝒪* (Ruger, secs.7-8).
 - o (Colt, pts.44-45).
 - 6 (Winchester, bk.9).





BONUS INFO: Locators

- **O VIDEO TIME CODES:**
- for audio or video TIME-BASED MEDIA, use the TIME CODE for the location
 - o videos, movies, podcasts
 - o songs, recorded lectures
- hour + colon + minute + colon + second
- **EXAMPLE:**
 - o (Fight Club 00:54:23).
 - Ø (Durden 01:32:48).

NO COMMA



- *if your source has NO numbered parts
- o then you cannot use locators
 - instead, describe the location in the LEAD-IN EXPRESSION
 - (if the author is in the Lead-In, too, then no citation)
- **EXAMPLE:**
 - O In the third paragraph of Ebert's review,
 - O Under the subheading 'Symptoms,' Smith....



SOURCE with an AUTHOR	SOURCE without an AUTHOR
(Smith 241).	("Anorexia Nervosa" 648).
(Smith, par.3).	("Anorexia Nervosa," par.8). ("Anorexia Nervosa," ch.7).
(Smith, ch.19).	("Anorexia Nervosa," ch.7).

MLA 8

WC Page EXERCISES



- Authors = John Schmigliessa and John Pfapfunick
- Book = The Military Police
- Pages = 34 to 35



- o Answer =
- (Schmigliessa and Pfapfunick 34-35).



- o Author = none
- Article = Seau's Sad Suicide
- Pages = paragraph 55

PC EXERCISE

- o Answer =

MLA 8

THE END