WEEK#1: GETTING STARTED

COMMENCEMENT

 All material for Week #1 is under the "Week #1: Commencement" page.



 Most of the material is also duplicated under the "Course Documents" page.

WELCOME STATEMENT

- First, if you have not already done so, watch the "Learn Orientation."
- Then read the "Welcome Statement."



A copy is also under "Course Documents."

ACADEMIC HONESTY

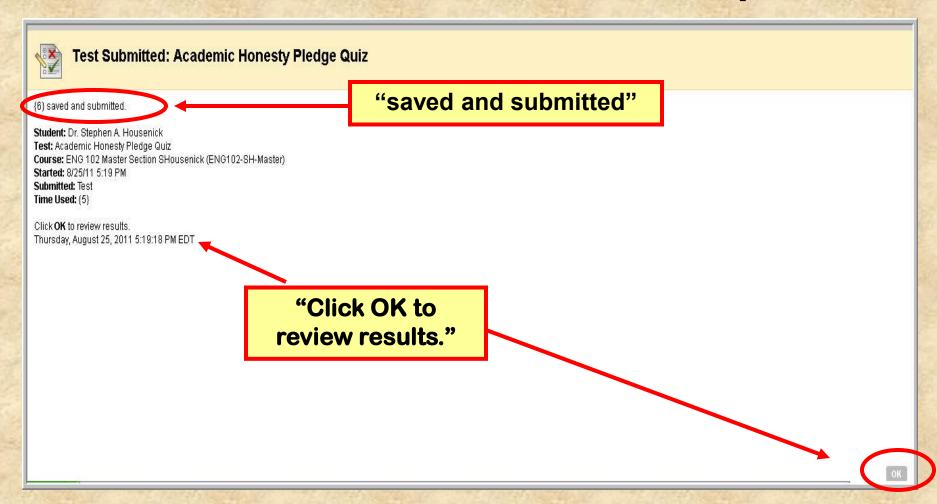
Next, read the "Academic Honesty Policy."



- Then take the "Academic Honesty Quiz" linked at the bottom of the page.
 - Like all quizzes, this AHQ is also listed under the Assessment tab on the course tool bar at left.

ACADEMIC HONESTY

Submission confirmation for ALL quizzes.



COURSE DOCUMENTS

Once back to the "Commencement" page,



- Read the
 - Syllabus
 - House Rules
 - Class Schedule

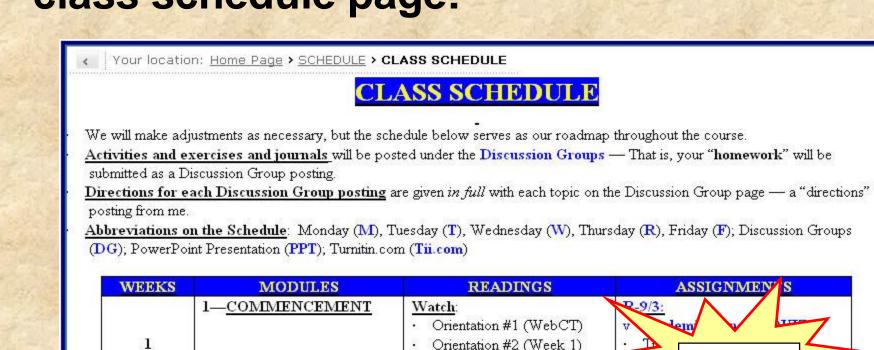
CLASS SCHEDULE

- The "Class Schedule" is duplicated under the following pages:
 - Commencement
 - Course Documents
 - Schedule

Each page contains the same file, the same information.

CLASS SCHEDULE

 Here's a screen shot of a typical calendarclass schedule page:

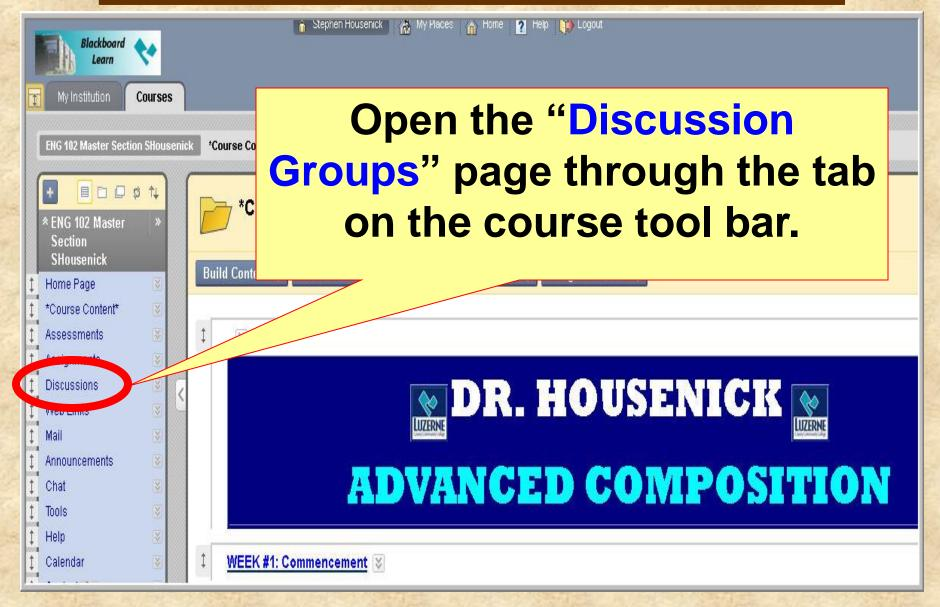


WEEKS	MODULES	READINGS	ASSIGNMEN S
1 (8/31/09)	1—COMMENCEMENT	Watch: Orientation #1 (WebCT) Orientation #2 (Week 1) (These are in both video and PowerPoint formats.) Read:	DUE TIME for everything = 11am.
		Academic Honesty Policy Syllabus	

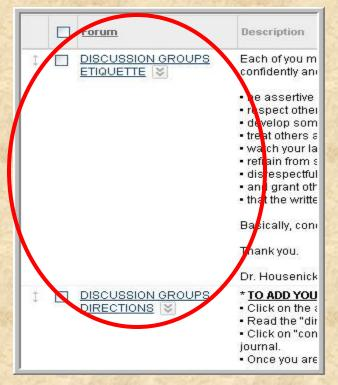
TURNITIN.COM

Setting up your Turnitin.com account:

- UNFORTUNATELY, the English Department has decided to <u>DROP its Tii subscription</u>.
- SO....
- You do NOT have to set up an account.
- Please <u>IGNORE</u> any reference to it throughout the course.



Read the links on Etiquette and Directions.



 These items also appear on the "Course Documents" page and the "Week #1" page.

- Each topic is listed in order.
- Each topic has a "directions" posting from me detailing the instructions for each task.

DG #1: Personal Introduction

- Briefly introduce yourself to your classmates (online classes can be so impersonal).
 - o name, major or major interest
 - perhaps experience with online courses
 - o perhaps years at LCCC
- PLEASE, don't get too personal
 - o don't share too much information
 - don't make yourself uncomfortable or the rest of us uncomfortable

- These postings are the "homework" for the course and are worth a test grade.
- Generally speaking, these assignments are journals
 - thus, they are concise, insightful <u>1-page</u>
 documents
 - and the <u>NOT</u> 3-4-page essays written for ENG 101
- If you are unsure of the directions for a particular posting, please ask.

- Once you have read the Discussion Groups Directions, you will post your first one:
 - "Personal Introduction"
- The directions for this are under that topic.

DG #1: Personal Introduction

- Briefly introduce yourself to your classmates (online classes can be so impersonal).
 - o name, major or major interest
 - o perhaps experience with online courses
 - o perhaps years at LCCC
- PLEASE, don't get too personal
 - o don't share too much information
 - don't make yourself uncomfortable or the rest of us uncomfortable

- One of the reasons I chose the Discussion Groups format is that students can read each other's postings to get some idea of what is going on.
- That's "read," not "copy."
 - Academic Honesty!
- You can "discuss" ideas with each other by replying to a post, very much as you would reply to an email.
- You can also check (not copy) homework to see how accurate your answers are.
- The DG page allows students an opportunity to communicate and commiserate.
- Having said all that, I remain the authority on all matters, so ask ME if you are lost or if you have questions.

ESSAY BASICS

- Lastly, read/watch the "Essay Basics PPT."
 - This establishes a base line for the format for each essay of ours.
 - Since points will be deducted for not following these guidelines, you would be wise to heed this advice.

WEEK#1

- Thus, for WEEK #1:
 - Read/Watch the 2 orientation videos
 - Read the Academic Honesty Policy & take the brief Academic Honesty Quiz
 - Read the essential Course Materials
 - Syllabus, House Rules, Schedule
 - Read the DG background material
 - Draft & submit your 1st DG post (DG #1)
 - Read/Watch the Essay Basics PPT

WEEKS #2+

- WEEK #2 begins our work on Argumentation.
 - an important module at the center of research writing
- Assignments for <u>WEEK #2</u> are on the "Schedule" and the "Week #2 (Persuasion)" page.

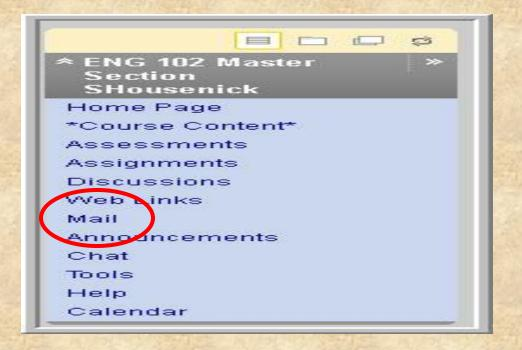





- Each week will have its own page with links directly to the assignments
 - unlike the "Schedule" which is a static, printable page.

E-MAIL

 If you have any questions, please e-mail me through the "Course Tools" link circled below or (if Learn is down) at shousenick@luzerne.edu.



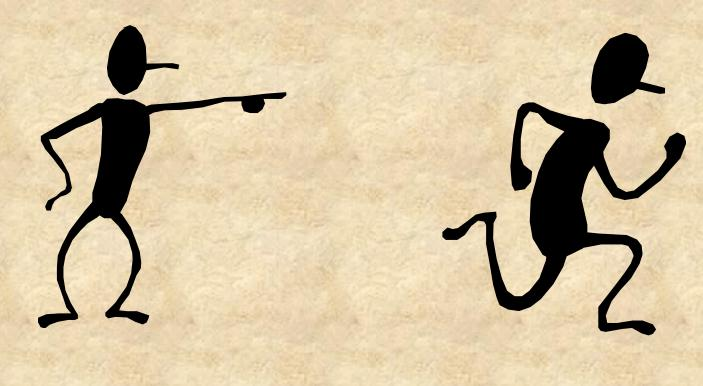
THE END OF THE



WEEK#1 ORIENTATION

PLEASE CONTINUE

by completing the work for



WEEK#1